WINTERGARDENS







CONTENTS

WINTERGARDENS BY SOLARLUX 04

SPACES WITH MODERN ARCHITECTURAL CONCEPTS 06

THE BENEFITS OF CHOOSING A PREMIUM MANUFACTURER 08

THE DIVERSITY OF WINTERGARDENS 24 SDL Avalis SDL Akzent plus SDL Akzent Vision SDL Nobiles SDL Avantgarde

VERTICAL GLASS ELEMENTS AND WINDOWS FOR WINTERGARDENS 38

FITTING OPTIONS FOR WINTERGARDENS 46 More comfort for your wintergarden The right orientation

SYSTEM FEATURES - COMPARISON 52

THE TECHNOLOGY 56

ABOUT SOLARLUX 68

WINTERGARDENS BY SOLARLUX

A new room with certified quality

Adding a wintergarden to your home is the perfect way to give you more living space – and there's no limit to what you can include in your plan. Whether integrated into the existing architecture, as a built-on extension to your existing living area or even an additional room in a restaurant, Solarlux wintergardens are the perfect way to make your wishes for more space come true. Optimum thermal insulation and a variety of designs are a given, just like the comprehensive range of accessories and different ventilation options we offer.

Solarlux has more than 35 years of experience in producing and developing wintergardens, glass houses and bi-folding doors. A wintergarden from the German premium manufacturer not only offers more space – it also provides you with the assurance that you have chosen a provider to whom certified quality and compliance with the applicable regulations are of the utmost importance.






SPACES WITH MODERN ARCHITECTURAL CONCEPTS

Cubic forms with a flexible design

Not all wintergardens are created equal - as Solarlux has demonstrated with its new SDL Avalis spatial concept. With its cubic design and flat roof, this extension is on point when it comes to all the latest architectural trends, setting it apart from more traditional wintergarden concepts. With this new take, the SDL Avalis heralds the dawn of a new era in the wintergarden sector. The roof plate is available in any choice of size so it can even cover larger spaces, and customers are free to choose whether or not a roof opening with a glazed skylight fits their design expectations and the existing building.





A SAFE HAVEN - REAL EXPERTS YOU CAN trust

THE BENEFITS OF CHOOSING A PREMIUM MANUFACTURER

THE RIGHT CHOICE IN EVERY RESPECT

The perfect solution for any situation

Accurately fitting solutions by Solarlux. Every wintergarden roof and the glazed vertical units you select for it, such as bi-folding doors or sliding systems, will be the perfect match for your needs. Solarlux's bespoke solutions are also impressive in terms of their design: the canopies, shade features and vertical glass elements are conceived precisely to work in perfect harmony with one another, right down to the smallest detail. All Solarlux products come from a single source - thus guaranteeing full functionality for many years to come.





APPLICATIONS

Wintergardens cater to a wide range of applications - a "traditional" extension to your living space is just one of many possibilities. Our wide range of canopy designs - each of which is perfectly tailored to suit your individual project - is also suitable for use as an integrated roof system, a built-on extension, or to extend outdoor seating areas in the gastronomy industry.

Traditional living room extension Bochum, Germany Integrated roof system Düsseldorf, Germany





Gastronomy Alcobendas, Spain



WIDE RANGE OF CANOPY SHAPES

Whatever your stylistic tastes, Solarlux wintergardens offer the right shape of canopy for any situation. Each client can decide for themselves whether they want a harmoniously integrated extension to their living space or to add a striking touch to their home with a built-on wintergarden. Our in-depth planning and consultation services allow us - together with the client - to determine the perfect shape and size to suit their ideas and wishes. Design, structural specifications, drainage, shading and ventilation - these are the key factors that help us to design the perfect roof construction and bring it to life.























Examples of canopy shapes

Solarlux can design an amazing wintergarden solution for any building - from a traditional, built-on wintergarden to integrated glass architecture, over one floor or the full height of the house, covering the entire facade. The canopy shapes shown here are intended purely as examples. In reality, we can make almost any type of canopy you can think of, and always work to match it with the existing architectural and structural conditions of your home.



CE



TESTED SOLARLUX QUALITY MADE IN GERMANY

Test certificates from reputable national and international institutes guarantee the highest level of functional reliability, stability and durability for every Solarlux wintergarden. The fully tested structural specifications offer peace of mind in extreme weather conditions, such as snowfall leading to snow drifts, high winds and even hurricanes. In addition to complying with the glass standard DIN 18008, it goes without saying that all our systems also bear the CE marking. This European seal of approval confirms that Solarlux offers compliance with DIN EN 1090, which has been mandatory for all manufacturers of steel and aluminium supporting structures since 2014. This system is used throughout Europe to demonstrate when a factory has been certified and carries out its own production control.

NOTE:

DIN EN 1090 is extremely important. If this certification is not provided, your planning permission may be rejected.

OUR MATERIALS

The high-quality aluminium and wood materials we use at Solarlux offer maximum creative freedom for your design – not to mention sustainability and durability. By combining these materials with our patented technology, we can make the Solarlux wintergarden the perfect designer solution for your construction projects.





Forest Management www.pefc.org





WOOD

The natural material for a cosy environment

The woods used by Solarlux are FSC[®] and PEFC[™]-certified, and are sourced from sustainable forestry. Both our certificates in this area set high standards, particularly in terms of sustainability, the environmental sustainability of the forest cultivation, the quality of the work and the social expertise of the forestry companies we work with. Our use of water-based finishes and energy-saving production with recycling of water and heat provide further evidence of the care with which we handle our natural resources.

This means that when you choose wood as your material, you are opting for a natural raw material that will provide individual and cosy living. Solarlux fulfils this preference in every respect. In addition to spruce and pine, we also offer a wide range of other timbers, depending on the grain. Our surface treatments are completely individual too. Whether you opt for a varnish, a hand-oiled surface or an opaque lacquer, Solarlux products are available in any colour of your choice, regardless of the product manufacturer.



ALUMINIUM *The material for durability*

Durable and almost completely zero-maintenance – this is the promise that aluminium keeps as a material. We also apply environmental awareness to our aluminium production – Solarlux is certified in accordance with the German A.U.F. Recycling Loop, which has confirmed that our aluminium is recycled in an environmentally conscious manner that saves on resources. All of our aluminium wintergardens are available in any colour – including special colours such as Eloxal and DB.

OUR COLOURS

When you choose a Solarlux wintergarden, you opt for individuality. Solarlux standard colour options, which include around 30 RAL colours, offer all the colours of the rainbow in matt and gloss finishes, at no extra cost. This allows every wintergarden to match its building's interior and exterior design. We use our own in-house coating plant – one of the most modern in Europe – for top surface quality.



THE SOLARLUX WORLD OF COLOURS





THE SOLARLUX COATING IS CERTIFIED

TO INTERNATIONAL STANDARDS

SOLARLUX SPECIAL COLOURS

Distinctive finishes for unique projects

It goes without saying that we also offer special DB, RAL and Eloxal colours, as well as special surface finishes (e.g. Tiger) for anyone looking to give their wintergarden a unique twist. We can make almost any wish come true - and we also offer coatings for special climate requirements (such as coastal properties).



THE BENEFITS OF THE WINTERGARDEN - AN OVERVIEW

CLIMATE BUFFER ZONE

A highly efficient, thermally insulated wintergarden acts as the perfect link between the inside of your home and the natural world around it. It is especially effective in balancing out the temperatures as the seasons change, and saves up the sun's heat to keep your home warm. On top of this, the wide range of ventilation and shading options available will give you the perfect climate inside your wintergarden.



ſ

BOOST THE VALUE OF YOUR PROPERTY

A wintergarden gives you more than just extra space - it is also is a sure-fire way of increasing your property's value. For private and public construction projects alike, a Solarlux wintergarden is always a sound investment in the material value of an existing building.



EXPERIENCE ALL FOUR SEASONS

Discover the first blossoms of spring, feel the warm sun on your back, and watch leaves and snow fall on the roof above your head: a wintergarden gives you a front row seat to watch the changing seasons.



INDIVIDUAL PROJECT SOLUTIONS


Every wintergarden we make at our factory in Melle is unique - you'll never see the same one twice. This makes each Solarlux wintergarden a one-of-a-kind solution. Thanks to their different canopy shapes, colours and materials, you can always find a Solarlux wintergarden to match your existing architecture. In addition to their functionality, their high-quality design represents true added value.





WHAT SOLARLUX OFFERS

- · In-depth consultation and planning
- \cdot Free visualisation
- (e.g. virtual reality model)
- Wide range of shapes, materials and colours guarantees perfect harmony with the building's existing architecture
- · Filigree profile views
- Maximum transparency
- · Silicone-free assembly
- · Sophisticated technical
- construction in terms of
- drainage, sealing, structural
- specifications and sub-structure
- · Compliance with all applicable
- standards and specifications



THE DIVERSITY OF WINTERGARDENS 25

A LIVING SPACE WITH PLENTY OF natural light

THE DIVERSITY OF WINTERGARDENS



INDIVIDUAL PROJECT SOLUTIONS

Every Solarlux wintergarden is a bespoke solution that is tailor-made to suit your individual needs. The wide range of systems we offer is perfect for building simple roof constructions, unusual designer roofing, or even complex custom solutions.



WHATEVER YOU WANT: EVERY WINTERGARDEN IS MADE BY HAND ESPECIALLY FOR YOU



SDL AVALIS



Architectural spatial concept, available as stand-alone construction or extension

The thermally insulated SDL Avalis roof system offers a completely new way of extending your living space. It meets high aesthetic demands and follows the latest architectural trends with its purist cubage. Available as a stand-alone solution or an extension to an existing building, the SDL Avalis is sure to impress with the sheer variety of different ways it can be used. Requirements relating to maximum thermal insulation, reliable ventilation and shading are included as standard in the system design. Solarlux bi-folding doors and the cero sliding windows offer a variety of options for a transparent vertical system.

SDL AVALIS

- \cdot Two design options with slanted or straight roof overhangs
- · Based on multi-laminated, high-quality plates
- Thermal insulation above the load-bearing level
- Filigree roof plate sight line
- \cdot Can be combined with bi-folding doors or the cero sliding window
- · Pleasant room climate

SDL AKZENT PLUS

ALUMINIUM

Slim sight lines, impressive design

An elegant, well-insulated space flooded with light - this is a role the SDL Akzent plus wintergarden roof system plays to perfection. The filigree rafters give the roof a slimline look and maximise the amount of light allowed into the wintergarden. The external structural members make the roof of the wintergarden even on the inside, adding a lightness to the ambience and allowing you to make the most of the room's height. Thanks to the sophisticated engineering, it can be used to create even large roof constructions with no problem whatsoever.

SDL AKZENT PLUS

- Roof pitches of 5° to 45° available
- Quick and easy assembly
- \cdot Low U-values thanks to profiles with optimised thermal insulation
- \cdot Complies with structural requirements for handling wind and snow loads
- Slender sight lines
- Wide range of combination options







SDL AKZENT VISION

ALUMINIUM



Unusual design

The extravagant design is one of the key features of the thermally insulated SDL Akzent Vision roof system. The built-in steel cables and stainless steel components are designed deliberately to allow you to see how force is transferred through the system, lending the SDL Akzent Vision a unique character. The holes in the bearing profile add a sense of lightness to the overall look, maximising the amount of light that comes into the extension.

SDL AKZENT VISION

- Roof pitches of 5° to 45° available
- Internal structural reinforcement
- Designer rafters with special holes for an airy look
- · Controlled roof system drainage
- \cdot Complies with the latest regulations of the
- German Building Energy Act (GEG)

SDL NOBILES

ALUMINIUM

The perfect solution for flat roof areas

With its filigree design, the SDL Nobiles will lend your home a sense of lightness. The minimalist rafter structure creates a flat roof area on the outside that blends in beautifully with the existing architecture. Slender rafter profiles make the entire roof system seem almost as if it's floating.

SDL NOBILES

- Roof pitches of 5° to 45° available
- · Internal structural reinforcement
- · Filigree rafter profiles let in plenty of light
- · Can be combined with a wide range of lighting systems







SDL AVANTGARDE

WOOD/ALUMINIUM




A natural vibe with perfect weatherproofing

The SDL Avantgarde wintergarden will bring you closer to nature in two ways: the wood on the inside of the roof makes it a unique, natural product, lending the room a homely feel, while the high-quality woods used in the design allow you to make the roof any shape you like. The furniture-quality wooden surfaces and the limitless choice of shapes, colours and functions give you maximum creative freedom for your design. The aluminium covers on the outside provide protection against the effects of weathering. The covers are available in any RAL colour, of course, thus ensuring that the roof system matches the exterior design of your building perfectly.

SDL AVANTGARDE

- · Interior: Real wood
- · Exterior: Rear-ventilated aluminium covers
- Roof pitches of 5° to 45° available
- Triple glazing combination options
- Wide range of roof and canopy shapes available



Perfect ventilation; AN UNOBSTRUCTED VIEW OF PARADISE

VERTICAL GLASS ELEMENTS AND WINDOWS FOR WINTERGARDENS



FLEXIBLE OPENING OPTIONS

Bi-folding doors and sliding windows

Whichever roof system you choose, you can combine your roof construction with a variety of vertical glass elements. This will allow you to enjoy wide openings to the outdoors and a large cross-section that facilitates a fast interchange of air for perfect ventilation. We offer a comprehensive range of vertical elements, which can be used to install Solarlux bi-folding doors and sliding systems under almost any roof system. The benefits: a Solarlux wintergarden is transparent on all sides, causes no reduction in daylight, and can be opened up fully on all elevations. This will allow you to enjoy the fresh air to its fullest when the weather is nice. In addition to this, the many different ways a bi-folding door can be opened give you full control over the temperature in your room. But even when closed, the elements never obscure your view of the outdoors.



The wide opening of the wintergarden provides an unobstructed view of the outdoors, good control over room temperature and perfect ventilation for your new living space



WOOD, ALUMINIUM AND WOOD/ALUMINIUM BI-FOLDING DOORS Inwards or outwards, folding to the left and/or to the right - Solarlux bifolding doors offer countless opening system possibilities. The individual glass elements can be opened or closed in just a few simple steps, across their whole area, The perfect touch: building an accessible floor track in accordance with DIN 18040 into your wintergarden will create a seamless transition to the architecture of your house. Tilt-and-turn panels and window elements can help you enjoy even more creative freedom. Thanks to the range of different materials, colours and design options we offer, your bi-folding door will blend in harmoniously with the overall look of your wintergarden.






THE CERO SLIDING WINDOW

The cero sliding window opens up rooms to give them an impressive new dimension. cero offers every possibility required for architecturally demanding buildings from a constructive and creative point of view. Its slender frames and profiles help to make the elements as transparent as possible. The sight lines are kept to just 34 mm, resulting in a minimalist design that is underlined by the 98% glass composition.

> Of course, fixed glazing, traditional swing-panel and lift-and-slide doors can also be used in the cero system, as can parallel sliding-tilt elements.





WINDOWS TO MATCH YOUR WINTERGARDEN

We offer a wide range of window solutions for our SDL Akzent plus and SDL Nobiles aluminium wintergardens, and also for the SDL Avantgarde wood/aluminium system. You can integrate a traditional tilt-and-turn window, a top light, model panes or fixed elements wherever you want in your system. The benefits: The profiles of the windows will match the vertical elements of your wintergarden perfectly, creating a uniform aesthetic for the entire combination of wintergarden and windows. If you opt for our wood/aluminium material combination, you will also have a number of different window profiles to choose from.



SDL Avalis spatial concept with all-glass corner, four-panel Woodline bi-folding door, and Woodline window system with turn-and-tilt and fixed elements

SDL Avantgarde wood/aluminium wintergarden with Combiline bi-folding door, and Combiline window system with tilt-and-turn elements and model panes



Maximum convenience FOR YOU, EVERYTHING INCLUDED

FITTING OPTIONS FOR WINTERGARDENS

MORE COMFORT FOR YOUR WINTERGARDEN

Accessories, heating and ventilation for your new living space



HEATING

There are a range of heating options available so you can continue to enjoy your wintergarden during the colder months. Fireplaces and tiled stoves are especially effective, as is underfloor heating. But even normal radiators and underfloor convectors can be integrated into a wintergarden without any problem.

AIR CONDITIONING

The effective thermal insulation, clever ventilation concept and high-quality shading systems help to ensure a pleasant climate in your wintergarden, even on sunny days. In areas that are exposed or subject to extreme heat, however, it might be advisable to install an additional air conditioning system. This can be set to a specific temperature so that it automatically comes on when needed to regulate the climate in your extension.

LIGHTING

As soon as the sun goes down, well-placed light sources can keep things bright and cosy in your extension. Spotlight rails with built-in, low-voltage lamps can be mounted under the individual rafters for a subtle yet effective solution. Both fixed and swivelling LED spotlights are available.



AUTOMATION

The intelligently harmonised technical fittings of your wintergarden provide a foundation that will enable you to enjoy it all year round. You can operate all the components by hand if you want to of course, but the automatic control system offers maximum convenience, with a special wintergarden control system that allows you to regulate the ventilation, shading and lighting in comfort.




VENTILATION

In order to maintain the perfect climate at all times, Solarlux wintergardens can be fitted with a wide range of ventilation variants that can be combined in many different ways. The flexible opening options of the bi-folding door provide plenty of fresh air, while adjustable ventilation flaps at the bottom of the windows and bi-folding doors help keep your wintergarden oxygenated whatever the weather. Both traditional roof lights and sliding or tilting windows can be integrated into the roof area for additional ventilation. Weatherproof roll ventilators enhance the effects of the ventilation system. All your electrically motorised opening elements can be controlled automatically in response to the temperature, humidity, wind, sunlight and rain conditions.

SHADING

Even with the best insulation, a wintergarden can get very warm on hot days. This can be remedied using our highquality shading systems. Awnings provide effective shade on the outside of your wintergarden, catching the sun's rays before they hit the glass to keep things nice and cool inside. Inside shading options such as blinds, pleated blinds, Venetian blinds and film blinds also keep your wintergarden from getting too warm, especially in summer. They also have the added advantage of being a flexible way of keeping prying eyes from looking in. You can also combine wind and temperature sensors with a wintergarden control system to regulate the shade automatically, thus keeping the climate in your wintergarden pleasant even when you're not at home.



HIGH-QUALITY ACCESSORIES

FOR THE PERFECT CLIMATE

THE RIGHT ORIENTATION

Every point of the compass has something to offer

North-facing

North-facing wintergardens will be filled with even, glare-free light all day long – perfect for offices and studios. The indirect sunlight also provides a great climate for many plants.

East-facing

East-facing wintergardens are especially enjoyable at breakfast time, when they are flooded with pleasant light. The shade from the house itself will offer great protection from the afternoon sun, and even plants that need to be kept away from direct sunlight will love these spaces.



South-facing

A south-facing wintergarden will allow you to enjoy the outdoors later into the year, and also keeps in pleasant heat from autumn through to spring - though you'll need to make sure you have effective ventilation and shading options for the summer.

West-facing

A west-facing wintergarden will give you warmth from the afternoon and evening sun - the perfect end to your day. Beautiful sunsets will provide the perfect backdrop for those cosy evenings.



SYSTEM FEATURES - COMPARISON 53

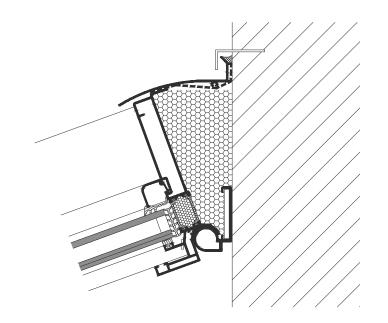
GREAT DIVERSITY REQUIRES clarity

SYSTEM FEATURES - COMPARISON

OVERVIEW OF THE WINTERGARDEN SYSTEMS

Next is an overview of all our systems and options so that you can compare them with just a quick glance.

	SDL AVALIS	SDL AKZENT PLUS	SDL AKZENT VISION	SDL NOBILES	SDL AVANTGARDE
Roof construction material					
Aluminium	0	•	•	•	0
Wood/aluminium	0	0	0	0	•
Wood	• (1)	0	0	0	•
Material for bi-folding doors, parallel sliding-tilt doors,					
windows and doors Aluminium	•	•	•	•	•
Wood	0	0	0	•	
Wood Wood/aluminium	Ŭ	•	•	Ŭ	
Canopy shapes	•	•	•	•	•
Flat roof		0	0	0	0
Monopitch and pitched roof	0	0	0	0	0
, ,		•	•	•	•
Customised designs	0	•	0	• •	-
Roof pitch	2% pitch insulation	5 - 45°	5 - 45°	5 - 45°	5 - 45°
Dimensions	Subject to techn. clarification	Subject to techn. clarification	Subject to techn. clarification	Subject to techn. clarification	Subject to techn. clarification
Colours					
Aluminium coatings in RAL, DB, Duraxal	•	•	•	•	•
Solarlux wood colours	0	0	0	0	•
Designer guttering	•	•	•	•	•
Glazing					
Heat-retaining glazing	• (2)	•	•	٠	٠
Anti-sun glass	• (2)	•	•	٠	٠
Self-cleaning glass ⁽³⁾	(2)	•	•	٠	٠
Sound insulation glazing	(2)	•	•	•	•
Glass thickness	28 - 44 mm ⁽²⁾	28-44 mm	28-44 mm	28-44 mm	26-48 mm
Shading					
Internal and external awning/vertical	• (2)	•	•	٠	٠
Ventilation					
Motorised sliding roof lights	• (2)	•	•	٠	٠
Motorised roof hatches	• (2)	•	•	٠	٠
Motorised roof ventilation	(2)	•	•	•	•
Motorised or manual tilting windows	(2)	•	•	٠	•
Insect screen	•	•	•	•	•
Lighting					
Spotlight rail with built-in LED lamps	0	•	0	0	٠
Custom lighting systems	On site	Subject to techn. clarificatior	n Subject to techn. clarification	Subject to techn. clarification	Subject to techn. clarification
Wintergarden control system for automation	•	•		•	
(shading, roof light, ventilation, heating)	-	-	•	•	•
Downpipe/downpipe cladding	On site	•	•	•	•

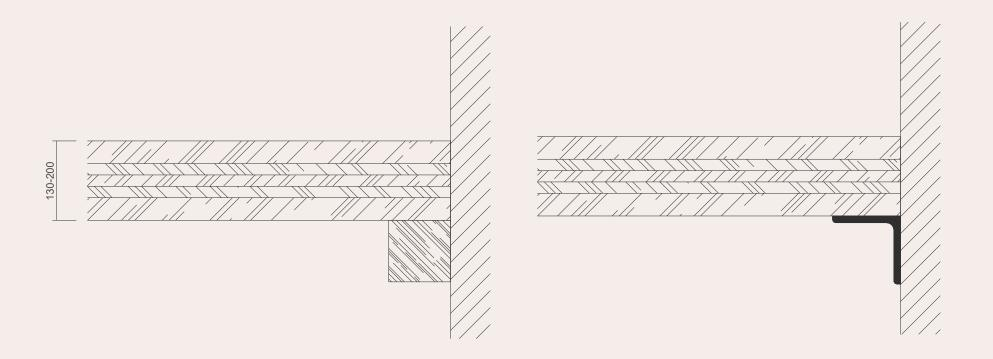


THE TECHNOLOGY -DETAIL SECTIONS OF THE WINTERGARDENS

SDL AVALIS SDL NOBILES Wall joint Wall joint **Roof variants** Rafters Eaves SDL AKZENT PLUS Wall joint SDL AVANTGARDE Rafters Wall joint Eaves Rafters Eaves SDL AKZENT VISION Wall joint Rafters Eaves

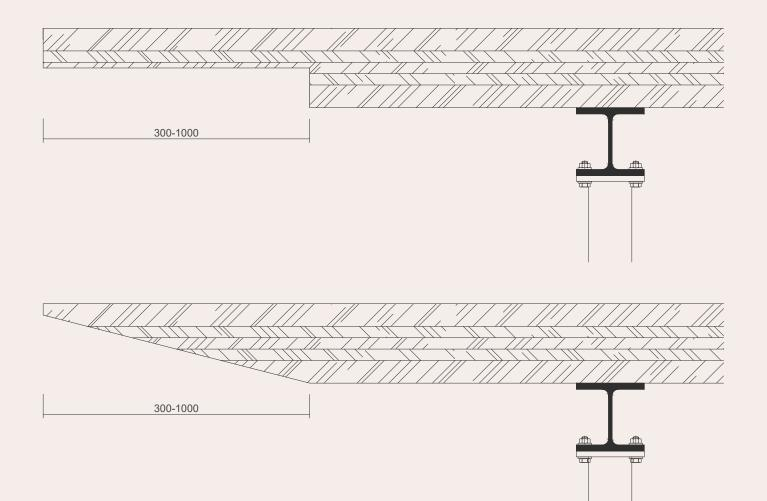


Detail sections



WALL JOINT WITH LAMINATED BEAM OR ANGLED ABUTMENT

The roof plate can be laid with either a laminated beam abutment or an angled abutment, both made of steel. The abutment variants can be either sourced by the client or supplied by Solarlux. The design is chosen based on both the structural requirements and the construction conditions on site.

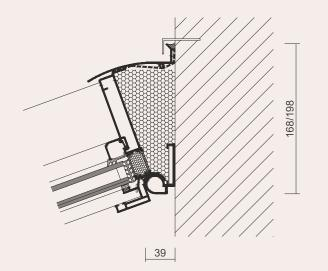


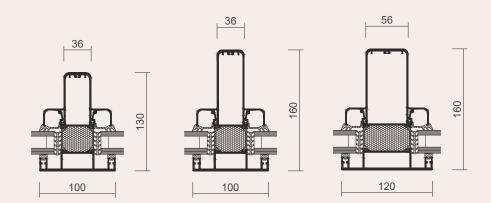
ROOF VARIANTS WITH STRAIGHT OR SLANTED OVERHANGS

A solid wood plate with at least five layers of laminate is used for the roof. The thickness of the plate is determined based on the structural requirements and the roof dimensions. A roof overhang of up to 1,000 mm is possible for both variants. The drainage always occurs above the roof plate.

SDL AKZENT PLUS

Detail sections





WALL JOINT

• Multi-section wall joint allows roof pitches from 5° to 45°

RAFTERS

 \cdot Three rafter types with steel reinforcement where necessary depending on

 \cdot structural requirements; with optional spotlight rail

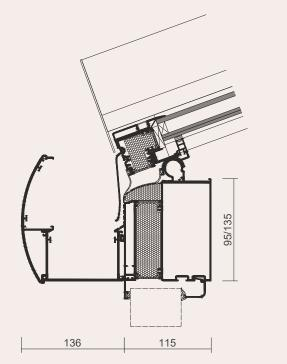
EAVES WITH HIGH-PERFORMANCE THERMAL INSULATION

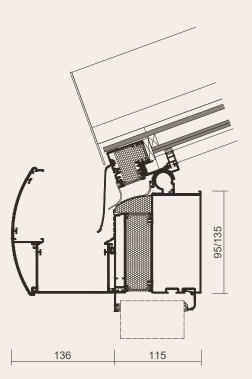
 \cdot Multi-section eaves with rounded Softline profile on the outside

· Available in two sizes and with steel reinforcement depending on structural requirements

· Compatible with vertical glass elements with different overall depths

· Elegant interior support structure with glass moulding



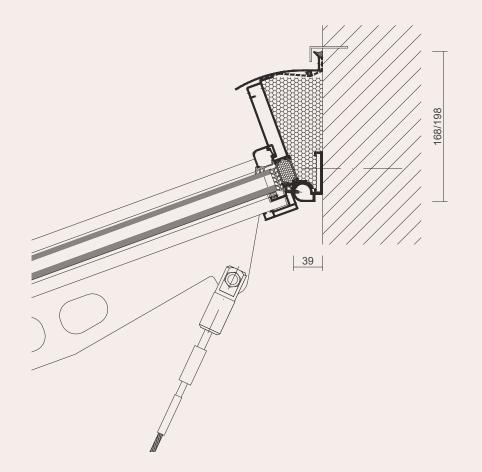


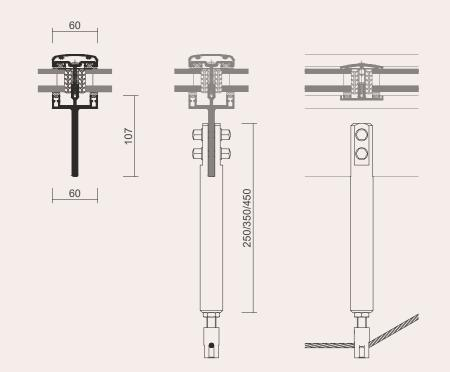
Version with pressure glazing

Version with stepped-edged glazing

SDL AKZENT VISION

Detail sections





WALL JOINT

• Multi-section wall joint allows roof pitches from 5° to 45°

RAFTERS INCL. COMPRESSION STRUT

- · Ultra-slim rafters in modern design, with holes and stainless steel guying cables
- Three lengths of compression strut are available to suit different spans

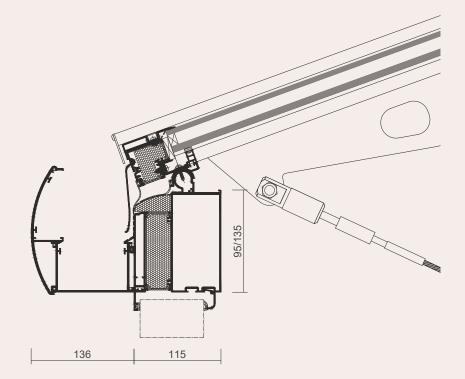
EAVES WITH HIGH-PERFORMANCE THERMAL INSULATION

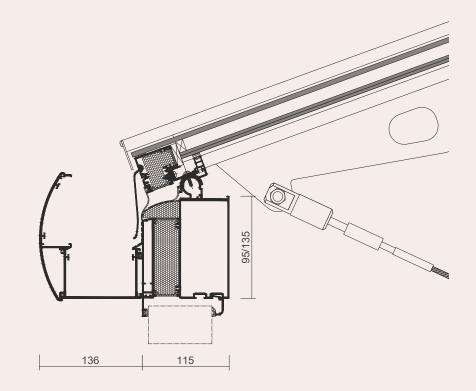
 \cdot Multi-section eaves with rounded Softline profile on the outside

 \cdot Available in two sizes and with steel reinforcement depending on structural requirements

· Compatible with vertical glass elements with different overall depths

· Elegant interior support structure with glass moulding



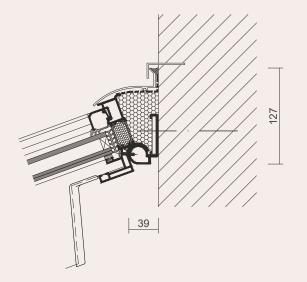


Version with pressure glazing

Version with stepped-edged glazing

SDL NOBILES

Detail sections



WALL JOINT

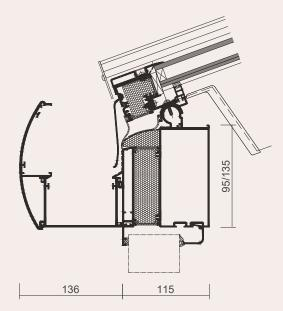
• Multi-section wall joint allows roof pitches from 5° to 45°

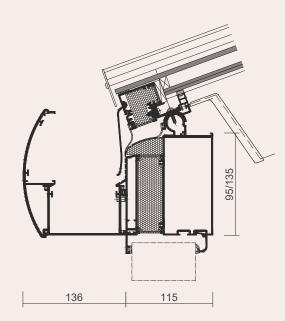
RAFTERS

- \cdot Two types of rafters with internal structural members
- \cdot Available with steel reinforcement depending on structural requirements

EAVES WITH HIGH-PERFORMANCE THERMAL INSULATION

- Multi-section eaves with rounded Softline profile on the outside
- \cdot Available in two sizes and with steel reinforcement depending on structural requirements
- · Compatible with vertical glass elements with different overall depths
- · Elegant interior support structure with glass moulding

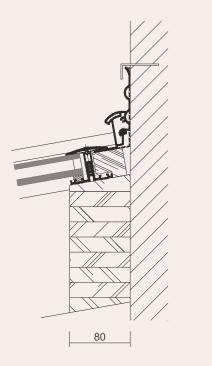




Version with pressure glazing

SDL AVANTGARDE

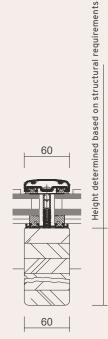
Detail sections



WALL JOINT

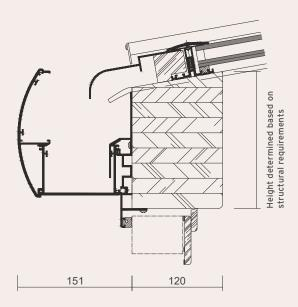
· Inside wall joint made of multi-laminate wood

• Outer aluminium profile cover



RAFTERS

- \cdot Multi-laminate wooden rafters with rear-ventilated aluminium covers
- Height varies depending on structural requirements;
- \cdot with optional spotlight rail



EAVES

 \cdot Multi-section, laminated wood eaves with rounded Softline profile on the outside

 \cdot Available in different sizes depending on structural requirements





ABOUT SOLARLUX

PLACE YOUR TRUST IN A STRONG company

ABOUT SOLARLUX 69



A SPECIAL FAMILY-OWNED COMPANY

Down-to-earth, innovative and passionate

For more than 35 years, Solarlux has represented exceptional quality in the production of bi-folding doors, wintergardens and facade solutions. Founded by Herbert Holtgreife and based in the town of Melle, north-west Germany, the company is now managed by Holtgreife's son, Stefan. But the real driving force behind Solarlux is its employees: A workforce of around 900 imaginative employees is vital for the success of the leading system provider.

The company's environmentally friendly approach to production, in-house production control structure and compliance with the highest quality standards are reflected in its ISO 9001, ISO 14001 and DIN EN 1090 certificates. When combined with the extensive community outreach that has been part of Solarlux ever since it was founded, this truly makes the family-owned company something special.

ABOUT SOLARLUX 71

"YOU CAN LOOK BACK, AND

YOU CAN LOOK TO THE FUTURE.

WE DO BOTH."



THE WORLD OF SOLARLUX

000

WHAT DOES SOLARLUX STAND FOR?

· Family-owned company

- · Certified in accordance with ISO 9001
- · In-house Research and Development division
- · 900 employees worldwide
- · Successful projects in over 60 different countries
- \cdot Community outreach, sense of responsibility for people and nature



PRODUCTION

- 57,000 m² production site in north-west Germany
- · State-of-the-art manufacturing machinery
- · In-house painting line and powder coating plant
- Sustainable and energy-saving
- \cdot Certified in accordance with the ISO 14001 environmental standard

SOLARLUX PRODUCTS

• Made in Germany

- CE-approved
- · Certified and independently tested
- \cdot Winner of national and international design awards
- Equipped with the best profile surface
- · Comply with the strictest quality standards
- \cdot Custom products made to order



SOLARLUX SERVICE

- Top-class consultation
- Everything from a single source
- Tidy assembly
- \cdot Private and public building projects handled professionally
- \cdot Maintenance and service agreements that

extend beyond project completion

KEEP TRACK OF SOLARLUX IN THE DIGITAL REALM

Stay up to date

Projects, references, news - the world of Solarlux moves fast, and an image is sometimes worth a thousand words. What more reason do you need to visit our website or the mySolarlux portal, or to follow us on social media?

It should go without saying that, even in this digital age, we love hearing from you directly and answering your questions in person or on the phone. So don't delay - contact us today! Whether you'd like a zero-obligation consultation session, a sketch of your personal idea, or simply an answer to your question, there are plenty of ways to get in touch with us.

